

Park FX Large Sample AFM

The Most Advanced AFM for samples from small sizes up to 200 mm and 300 mm





High-Precision and Versatile AFM Systems for up to 200 mm and 300 mm Wafers

Park FX Large Sample AFM Series is designed for high-precision and versatile surface characterization, ideal for both research and industrial settings. Supporting samples from small size up to 300 mm wafers, it is the ultimate solution for semiconductor manufacturing, materials research, quality assurance, and a range of other nanoscale applications including chemical analysis at nanoscale. These systems deliver precise measurements and flexible configurations, ensuring reliable and accurate analysis across various applications.


Key Performance and User Convenience

- Unmatched Sample Capacity: Supports samples from small sizes to 300 mm wafers, ideal for semiconductor and materials research.
- High-Precision IR Spectral Measurement with PiFM:
 Delivers ~ 5 nm resolution and FTIR-comparable nanoscale chemical analysis.
- Automated Probe Exchange & Laser Alignment: Ensures accuracy and optimizes high-throughput analysis.
- Advanced Mechanical Structure: Low noise, minimal thermal drift, and stable long-term performance.
- Optimized Optical Vision: High-power optics and macro vision for precise large-wafer analysis.

Park FX Large Sample AFM Simplified Workflow with Automated Features

Park FX Large Sample AFM Series streamlines the AFM measurement process by automating key preparation steps—such as probe mounting and laser alignment—significantly reducing setup time. This automation allows users to concentrate on data collection and analysis.

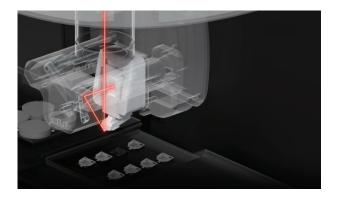
Designed for maximum efficiency, this minimizes user intervention while ensuring consistent, reliable measurements, making it ideal for both research and industrial applications.





Automatic Probe Recognition and Exchange

- Identifies probe information via built-in QR codes
- Automatically picks up and places the probes
- Accommodates up to 16 probes through magnetic control



Automatic Laser Beam Alignment

- Automatically aligns the SLD and PSPD laser beams
- Streamlines setup with automated tip mounting and laser alignment
- Significantly reduces preparation time for faster measurements



Simplified Workflow

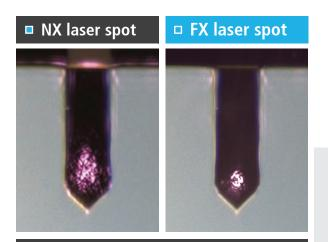
- Macro optics for 200 mm sample overview
- Enhanced StepScan[™] feature for automatic sequential measurements at multiple positions
- Supports a wide range of measurement modes, including topography, electrical, mechanical, magnetic, and thermal properties

Park FX Large Sample AFM Enhanced AFM Core Technology


Lower Noise & Minimal Drift

- Optics stage is decoupled from the Z-stage's moving plate, reducing the overall mass on the Z-stage
- High-stiffness cross-roller guide, paired with two bearing blocks, ensures exceptional Z-stage stability
- Optimized to compensate for thermal expansion, enhancing measurement reliability





Optic view of 'PPP-NCHR' Laser Beam Spot Size has been reduced from 25 μm × 45 μm (Elliptical) to 11 μm × 11 μm (Circular)



Advanced Control with the FX AFM Controller

- Enhanced lock-in performance supports a broader range of optional modes
- Increased tip bias modulation bandwidth for advanced applications, including Contact Resonance PFM and Heterodyne KPFM
- Head crash prevention safeguards delicate samples and probes
- Upgraded environmental sensors ensure reliable results under varying environmental conditions

Small Laser Spot Size

- Laser spot size is minimized to 11 µm by focusing the beam through an objective lens directly onto the cantilever
- Improves performance for high-speed and biological sample measurements

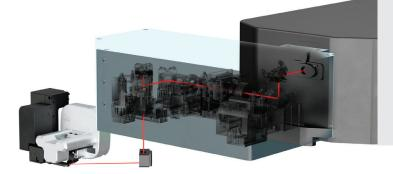
Park FX Large Sample AFM

Combining AFM with IR Spectroscopy

Combining AFM with IR Spectroscopy for Advanced Analysis

Park FX200 IR and FX300 IR systems feature integrated Photo-induced Force Microscopy (PiFM) for high-resolution IR spectra and nanoscale chemical mapping, ensuring comprehensive molecular-level insights.

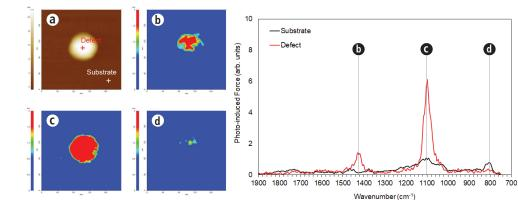
PiFM enables users to analyze molecular vibrations at nanometer-scale precision, making it a powerful tool for advanced material characterization in both research and industrial applications. By combining AFM and IR spectroscopy, it broadens the scope of surface analysis, providing valuable insights into chemical and physical properties.



Automated IR Laser Beam Alignment

- Automated IR laser beam alignment with FX automation reduces setup time.
- Streamlined setup with automated probe mounting and laser alignment.

PiFM Provides Insights into Molecular Analysis at Nanoscale by Providing both IR Absorption Spectra and Chemical Mapping with ~ 5 nm Spatial Resolution



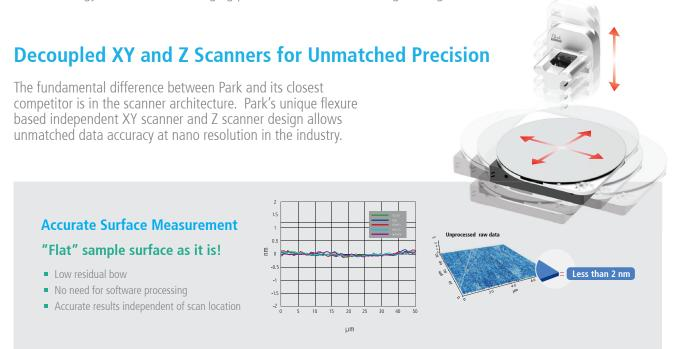
Defect analysis with PiFM enables precise identification and mapping of material defects at the nanoscale.



Park FX Large Sample AFM AFM Technology

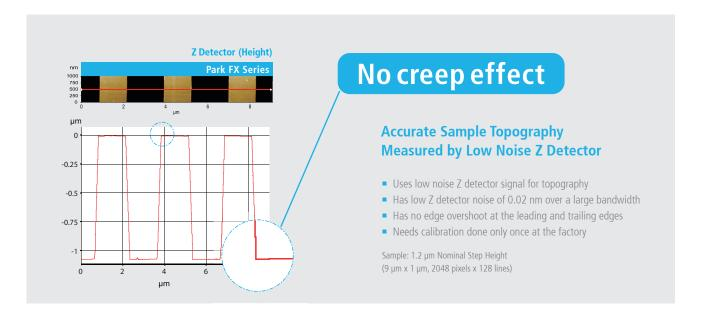
Flat Orthogonal XY Scanning without Scanner Bow

Park's Crosstalk Elimination scanner structure removes scanner bow, allowing flat orthogonal XY scanning regardless of scan location, scan rate, and scan size. It shows no background curvature even on the flattest samples, such as an optical flat, and with various scan offsets. This provides you with a very accurate height measurement and precision nanometrology for the most challenging problems in research and engineering.



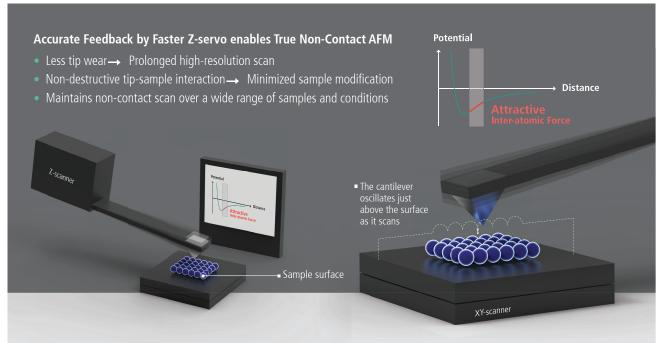
Industry Leading Low Noise Z Detector

Park AFMs are equipped with the most effective low noise Z detectors in the field, with a noise of 0.02 nm over a large bandwidth. This produces highly accurate sample topography and no edge overshoot. Just one of the many ways Park FX series saves you time and gives you better data.

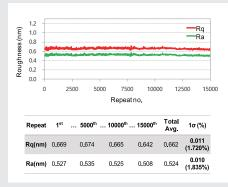


True Non-Contact[™] Mode


True Non-Contact[™] Mode is a scan mode unique to Park AFM systems that produces high-resolution and accurate data by preventing destructive tip-sample interaction during a scan.



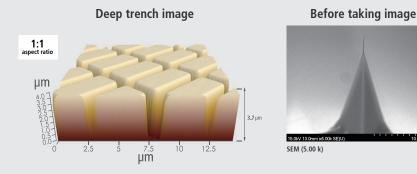
Unlike Contact Mode, where the tip contacts the sample continuously during a scan, or in Tapping Mode, where the tip touches the sample periodically, a tip used in Non-contact Mode does not touch the sample.




Because of this, using Non-contact Mode does not touch the sample. Because of this, using Non-contact Mode has several key advantages. Scanning at the highest resolution throughout imaging is now possible as the tip's sharpness is maintained. Non-contact mode avoids damaging soft samples as the tip and sample surface avoid direct contact.



Furthermore, Non-contact Mode senses tip-sample interactions occurring all around the tip. Forces occurring laterally to tip approach to the sample are detected. Therefore, tips used in Non-contact Mode can avoid crashing into tall structures that may suddenly appear on a sample surface. Contact and Tapping Modes only detect the force coming from below the tip and are vulnerable to such crashes.



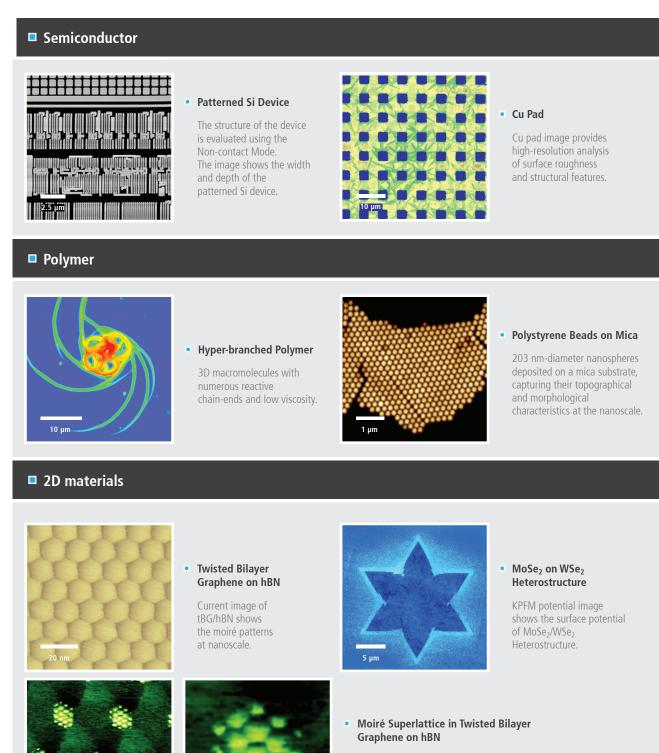
After taking 20 images



Park FX Large Sample AFM

Designed for Your Applications

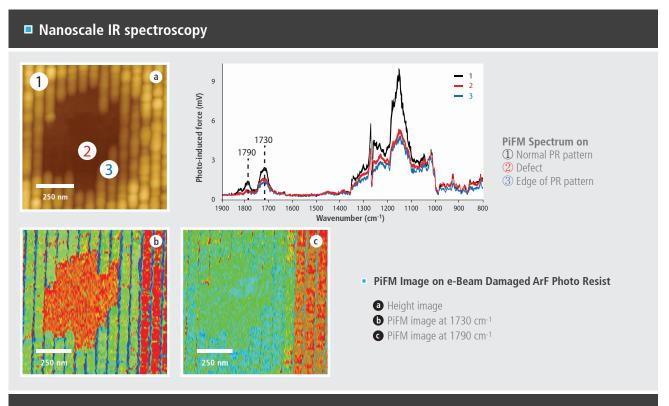
Park FX Large Sample AFM provides precise measurements from the small sizes up to 300 mm wafers, making it the ideal solution in research and industry fields.



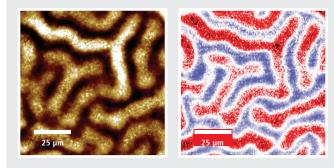
The two moiré patterns interfere, leading to a dual moiré superlattice.

Park FX Large Sample AFM Enabling Researchers with Versatile AFM Solutions

Designed with users in mind, the Park FX Large Sample AFM offers unparalleled accuracy and user-friendly operation across diverse applications, including advanced electrical and chemical characterization.



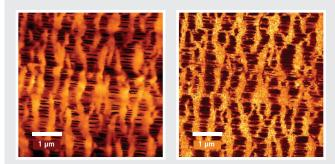
Nanoelectrical applications



Perovskite

Current image confirms the conductivity of the perovskite material. Current image reveals spatial variations in electrical properties. Height image (left), current image (right).

Nanomechanical applications



Battery Film Diaphragm

PinPoint[™] images provides quantitative modulus of battery film. Height image (left), modulus image (right). Modulus: 2.2 GPa (peak to valley)

Park FX Large Sample AFM Product Lineup

Park FX200



The most advanced research AFM for samples from small sizes up to 200 mm

- Enhanced convenience with FX automation features: automated probe exchange, automated laser beam alignment, and macro optics
- Advanced system performance through improved mechanical design and FX AFM controller
- StepScan automates measurements with programmable recipes and multiple modes for faster results and greater productivity
- Highly versatile for a wide range of advanced AFM application modes and options

Park FX300



Premier 300 mm AFM for research, quality control, and assurance

- With the FX automation features, fully capable of 300 mm wafer measurements
- Highly versatile for a wide range of advanced AFM application modes and options
- Specialized industrial R&D applications with recipe-based routine measurements, long-range profiling, and a rotatable stage
- Reliable system safety with integrated industrial-grade facility

Park FX200 IR / FX300 IR



AFM-integrated nanoscale IR spectroscopy for precise chemical analysis

- Versatile sample measurements sized from small to 300 mm wafers
- High-precision IR spectral measurements with PiFM for superior spatial resolution and FTIR-comparable analysis
- Streamlined measurement setup with Automated IR Laser Beam Alignment
- Comprehensive advanced AFM applications, such as nanomechanical, electrical, and thermal property measurements

Park FX Large Sample AFM Specifications

● Default ○ Optional -	Not available			
		FX200	FX300	FX200 IR / FX300 IR
System	Sample Size	200 mm x 200 mm	300 mm x 300 mm	200 mm x 200 mm / 300 mm x 300 mm
	XY Scanner	100 μm × 100 μm	100 μm × 100 μm	100 μm × 100 μm
	Z Scanner	15 µm	15 µm	15 µm
	XY Stage	300 mm x 200 mm	400 mm x 300 mm	300 mm x 200 mm / 400 mm x 300 mm
	Z Stage	22 mm	22 mm	22 mm
Automation	Auto Probe Exchanger	• (up to 16 slots)	(up to 16 slots)	• (up to 16 slots)
	Auto Laser Alignment	٠	٠	٠
	Digital Lock-in Channels	8 channels (FX Controller)	8 channels (FX Controller)	8 channels (FX Controller)
	Live Monitoring Camera	٠	•	٠
Optics	Macro Optics for Wafer Overview	•	-	• (Only for FX200 IR)
	Off-Axis Optics	-	0	-
System Base Option	Facility Controller	0	•	٠
	Fan Filter Unit (FFU)	-	0	-
IR Laser	QCL Laser (3 modules)	-	0	٠
	QCL Laser (4 modules)	-	0	0
	QCL+OPO, QCL+OPO/DFG	-	0	0
Industrial Application Options	Sliding Stage	-	0	-
	Rotation Stage	-	0	-
Sample Chuck	Multi-Sample Chuck (coupon sample)	0	0	0
Software	Park SmartScan Operating Software	٠	•	•
	Park XEA Software Package	0	0	0
AFM Modes	Imaging mode	Contact, Non-contact, Tapping		
	Mechanical mode	F/d curve, F/d mapping, PinPoint nanomechanical, Nanoindentation, FMM, LFM		
	Magnetic mode	MFM, FM-MFM		
	Bio mode	Liquid AFM		
	Electrical mode	C-AFM, I/V Curve, PinPoint electrical mode, EFM/KPFM, Heterodyne KPFM, PFM, CR-PFM, SSRM, SCM, sMIM		
	Thermal mode	SThM		
	Lithography / Manipulation	Nanolithography		
	Electrochemical mode	EC-AFM		

Please consult Park Systems for more detailed information on modes and options

Committed to Contributing to Impactful Science and Technology

Park Systems Corporation is a leading manufacturer of nanoscale microscopy and metrology solutions that encompasses the atomic force microscopy, white light interferometry, infrared spectroscopy and ellipsometry systems. Its products are widely used for scientific research, nanoscale engineering, and semiconductor fabrication and quality assurance. Park Systems provides a full range of AFM products from desktop to fully automated systems with integrated robotic arms. Furthermore, its product line includes WLI AFM, nano-IR spectroscopy and ellipsometry systems for those in the chemistry, materials, physics, life sciences, and semiconductor industries. In 2022, Park Systems acquired and merged Accurion GmbH, a leader in high-end ellipsometry and active vibration isolation, to form Park Systems GmbH, Accurion Division.

Park Systems is a publicly traded corporation on the Korea Stock Exchange (KOSDAQ) with corporate headquarters in Suwon, Korea, and regional headquarters in Santa Clara, California, Mannheim, Germany, Paris, France, Beijing, China, Tokyo, Japan, Singapore, India, and Mexico. Please visit <u>www.parksystems.com</u> or email <u>inquiry@parksystems.com</u> for more information.

Park Systems Americas

+1-408-986-1110 (USA) +52-55-7100-2354 (Mexico)

Park Systems China +86-400-878-6829 (Beijing, Shanghai, Guangzhou) +886-3-5601189 (Taiwan) Park Systems Europe +49 (0)-621-490896-50 (Germany) +33 (0)-6-07-10-87-36 (France) +44 (0)-115-784-0046 (UK&Ireland)

Park Systems SE Asia +65-6634-7470 (Singapore) Park Systems GmbH - Accurion +49-551-999600 (Germany) Park Systems Japan +81-3-3219-1001 (Japan)

Park Systems Korea +82-31-546-6800 (Republic of Korea) **Park Systems India** +91-96869 51464 (India)



Park Systems Corporate Headquarters

KANC 15F, Gwanggyo-ro 109, Suwon 16229, Korea Tel.+82-31-546-6800 ©2025 Park Systems Corp. All rights reserved. All products and features are subject to change. All brand names and logos are trademarks of their respective companies. No part of this publication may be reproduced or distributed without the express written permission of Park Systems Corp.